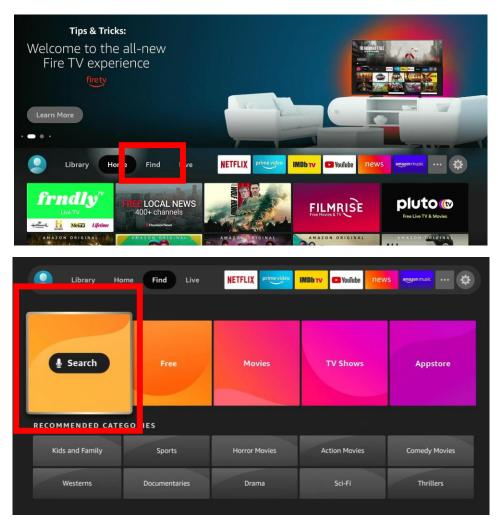
How to Add LUX App to your Firestick

Step 1: From the Home Screen Click "FIND" and then "Search

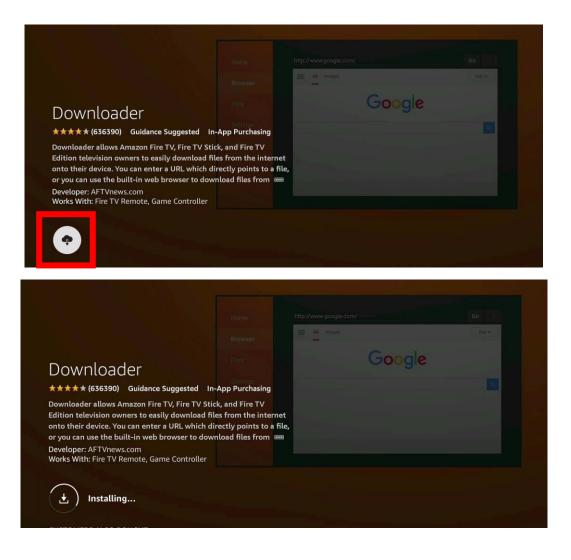


Step2: Type in "Downloader" (Note: Just typing "D" typically brings it up)

Step 3: Click on "Downloader"



Step 4: Click "Download or the Cloud" and wait for it to download. Once it is complete **DO NOT OPEN YET!**



Step 5: Click "HOME" button to return to the main screen. Scroll over and click "Settings"



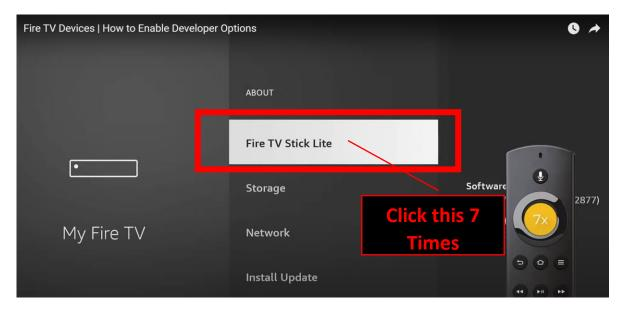
Step 6: Click on "MyFireTV" (NOTE: On an actual FireTV the "My Fire TV" option will not be there)

Library Ho	me Find Live	NETFLIX prime video	IMDb TV 🔹 YouTube new	S amazon music
() Notifications	Account & Profile Settings	(((° Network	्रा) Display & Sounds	Applications
Control	(A) Live TV	Controllers & Bluetooth Devices	O Alexa	œ- -œ- Preferences
۰۰۰۰۰۰۰۰۰۰۰۰۰۰۰۰۰۰۰۰۰۰۰۰۰۰۰۰۰۰۰۰۰۰۰۰۰	Accessibility	? Help		

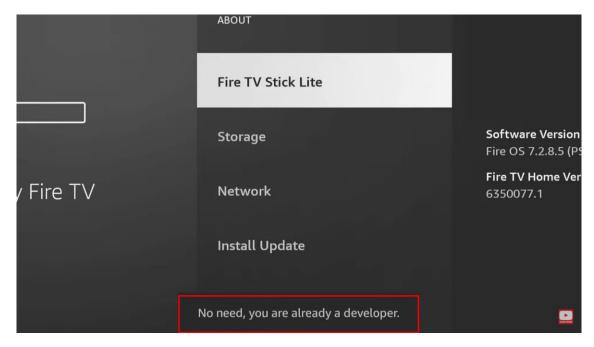
Step 6: We need to get to "Developer Options". If you are missing "Developer Options". Click on "About"

Fire TV Devices How to Enable Develop	er Options	0 *
	MY FIRE TV	
·	About	iew and manage device formation, available storage pace, network connections nd system updates.
	Legal & Compliance	nu system upuates.
My Fire TV	Sleep	
	Restart	
	Reset to Factory Defaults	
▶ ● 0:22 / 1:24	Scroll for details	🖜 🗃 🏠 🕂

Step 7: You will see you're the Type of Firestick you have. In this screenshot it will be "Fire Stick Lite". Click on "Fire Stick Lite" 7 times



Step 8: You will know this was completed when you see "No need, you are already a developer"



Step 9: Go back to "My Fire TV" and you should now see "Developer Options"

Fire TV Devices How to Enable Developer Op	tions	0 🛧
A REAL PROPERTY AND A REAL PROPERTY.	MY FIRE TV	
	About	
	Developer Options	Enable ADB connections over the network.
	Legal & Compliance	
My Fire TV	Sleep	
	Restart	

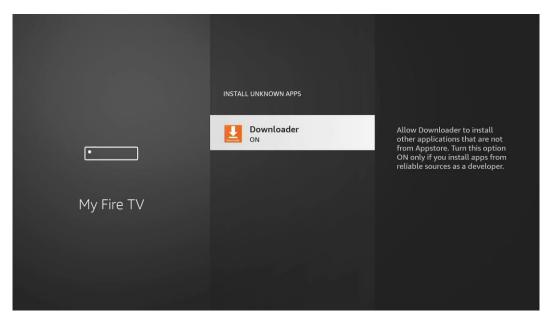
Step 10: Click on "Developer Options"

	MY FIRE TV	
	About	-
•	Developer options	Er ble ADB connections over th network.
	Legal & Compliance	
My Fire TV	Sleep	
	Restart	
	Reset to Factory Defaults	

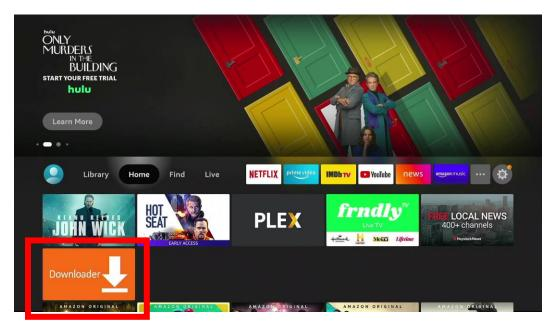
Step 11: Click on "Install unknown apps"

	DEVELOPER OPTIONS	
	ADB debugging	
·	Install unknown apps	Allow specific applications to install other applications that are not from Appstore.
My Fire TV		

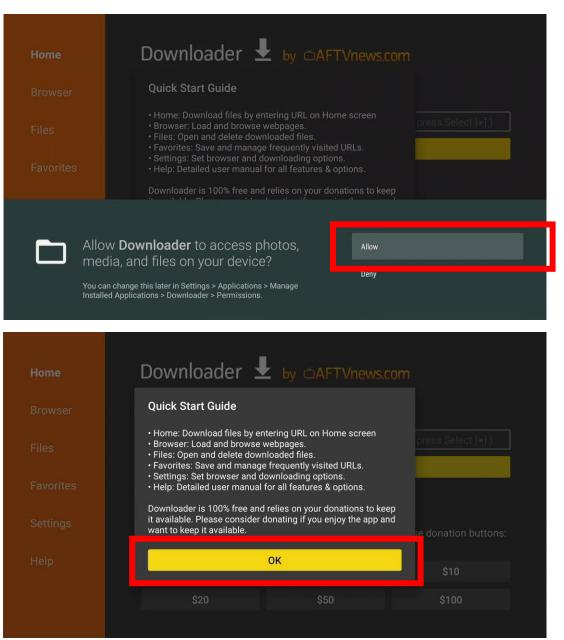
Step 12: Click on "Downloader" until it shows "ON"



Step 13: Go back to the "Home" Screen and click on "Downloader"



Step 14: Give the Downloader all the permissions it needs.



Step 15: Click in the text box and type in the following address https://bit.ly/luxfiretv and click "GO"

Home	DO	wnlo	Jau	ier	\sim	by		FIV	new	s.con	1	
Browser	Enter	a URL (or Sea	arch To	erm:							
Files		Ex: "AFTVnews.com" or "Fire TV News" (Navigate here and press Select [])										
Favorites							G	òo				
Settings												
	Pleas (You'l	e consi I be giv	ider s en the	uppor e optic	ting th on to ι	nis ap use cu	p via t Irrenc	these :y or A	in-app mazo	o purch n Coin	nase donation butt s)	ons:
Help		ş	\$1				\$	5			\$10	
		\$	20				\$	50			\$100	
					_	_		_		_		
Home	http	os://bit	t.ly/lu	uxfiret	V							
	http 1	os://bit 2	t.ly/lu 3	uxfiret 4	v 5	6	7	8	9	0		
	http 1 a					6 f	7 g	8 h	9 i	O j		
Home Browser Files	1	2	3	4	5							
	1 a k u	2 b l v	3 c m w	4 d n x	5 e o y	f p z	g q !	h r	i	j		
	1 a k u	2 b l v	3 c m w #\$%	4 d n x ^{äçé}	5 e 0	f p z	g q	h r	i	j t	se donation butt	ons
	1 a k u	2 b l v) aA	3 C M w #\$%	4 d n x ^{äçé}	5 e y @	f p z	g q !	h r , ⊡ Go	i s	j t	se donation butt	ons.

Step 16: The application will start downloading (It may take a few seconds). Click "Install"

Home	Downloader 보)m
	Enter a UPL or Search Term		
	Status		
	Connecting		_
	Car	ncel	se donation buttons:
	\$1		\$10
	\$20	\$50	\$100
Home	^{\$20} Downloader 上		
Home Browser			
	Downloader 보		
	Downloader	by ÖAFTVnews.co	
	Downloader Enter a LIPL or Search Terminist Status File downloaded successful /sdcard/Downloader/luxpla	by ÖAFTVnews.co	
Browser Files Favorites	Downloader Enter a LIPL or Search Terminist Status File downloaded successful /sdcard/Downloader/luxpla	by OAFTVnews.co	

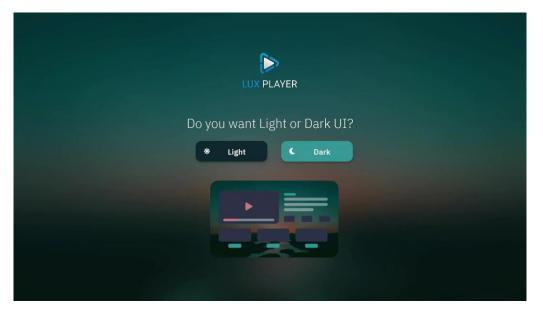
Step 17: Click "Install"

Be served	LUX Player		
Do yo	ou want to install this application? It does not require any special access.		
		CANCE	INSTALL
		CANCE	INSTALL
A. S.	LUX Player		
	Installing		

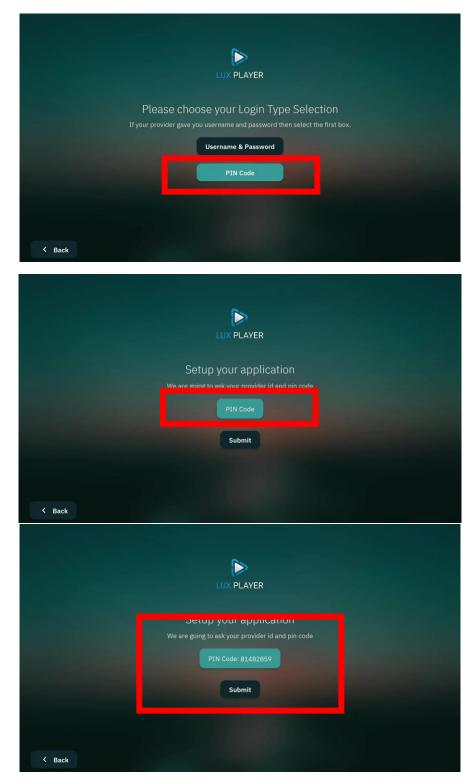
Step 18: Click "Open"



Step 18: Choose your Display preference "Light" or "Dark". This is personal preference and does not affect the functionality



Step 19: To Login...Click "PIN CODE" and Enter the PIN code provided in the email you received and submit



Step 20: ENJOY!!!

